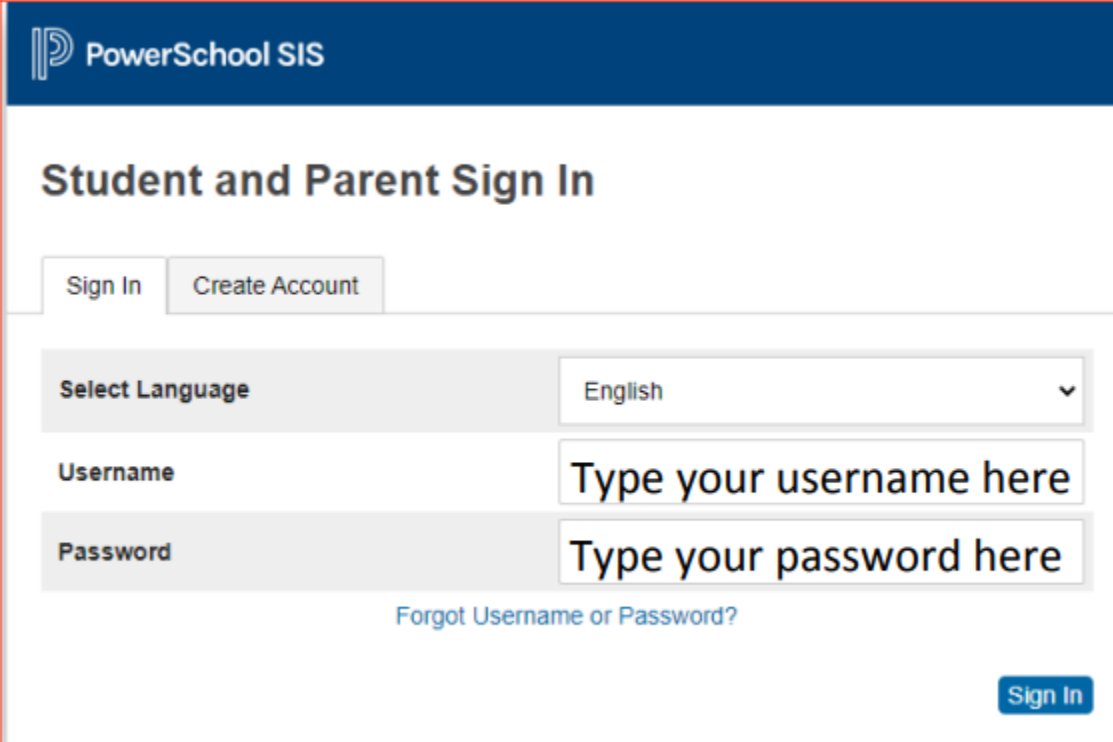


# Como completar seu Título I Compacto Formulário no PowerSchool



# 1) Acesse seu Portal dos Pais do PowerSchool



The image shows the login interface for the PowerSchool SIS Parent Portal. It features a dark blue header with the PowerSchool SIS logo. Below the header, the title "Student and Parent Sign In" is displayed. There are two tabs: "Sign In" (active) and "Create Account". The form includes a language selection dropdown set to "English", followed by input fields for "Username" and "Password". A "Forgot Username or Password?" link is located below the password field. A blue "Sign In" button is positioned at the bottom right of the form.

PowerSchool SIS

## Student and Parent Sign In

[Sign In](#) [Create Account](#)

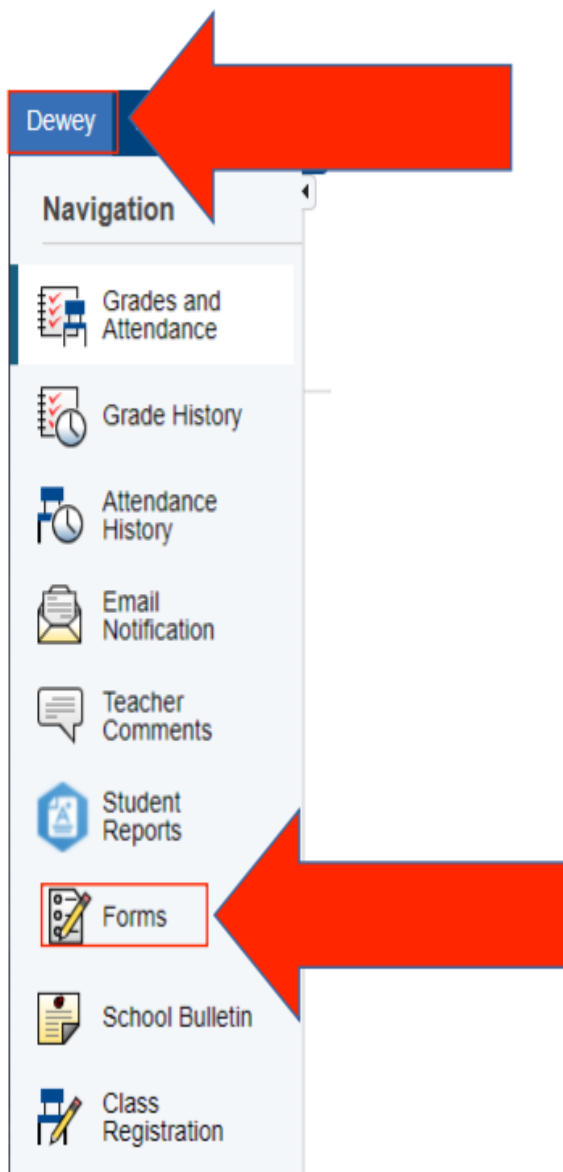
Select Language: English ▼

Username: Type your username here

Password: Type your password here


[Forgot Username or Password?](#)

[Sign In](#)



2) Selecione seu filho e clique em “Formulários”

### 3) Clique no formulário e siga as instruções

Title 	Description	Category
Title I Parent Compact 2023-2024		Survey

Faça login no PowerSchool para começar

